

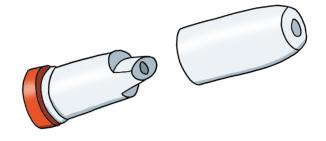


Keeping our mob healthy

Turbuhaler

(turb-you-haler)

Turbuhaler is a medical device that helps to deliver medicine into bub's lungs. Most children with asthma 8 years and older can use it.



Using a turbuhaler

1. **Twist** the cover to take it off.



2. Hold the turbuhaler **upright.**

Turn the coloured bottom to the right as far as it will go. Then twist it back to the left until it clicks.




3. **Breathe out** gently, away from turbuhaler.

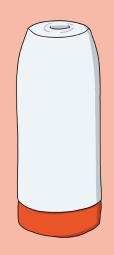
Hold the turbuhaler, don't cover the air inlets, put the tip of the mouthpiece between lips and form a good seal.



4. **Breathe** the medicine in quickly and **deeply** through the mouth and **hold** your breath for **5-10 seconds**. Do not breathe back into the turbuhaler.



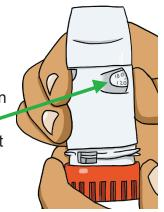
5. **Put cover back** on and twist to close.



- 6. If bub needs another dose repeat steps 2 4:
 - Bub must inhale medication before loading the device again.

Look after the turbuhaler

- Don't get it wet, always keep it in a dry place with the lid on tight.
- · Moisture can clog the powder medicine.
- Wipe the mouthpiece with a dry tissue if needed.
- There is a dose counter which counts down, the last 20 doses appear in red or red dots.
- The rattling you hear when you shake the turbuhaler is the drying agent and is not the medication, it can be heard even when the turbuhaler is empty.





This document can be made available in alternative formats on request for a person with a disability.

Child and Adolescent Health Service 15 Hospital Avenue, Nedlands, WA, 6009. Telephone: (08) 6456 2222 Produced by: PCH Asthma Nurses / Social Work

Produced by: PCH Asthma Nurses / Social Worl Ref: 487.1 © CAHS 2021

Disclaimer: This publication is for general education and information purposes. Contact a qualified healthcare professional for any medical advice needed.

© State of Western Australia, Child and Adolescent Health Service.